
# PANO 3.25" WOODWORKS® GRILLE



#### **PERFORMANCE**

- · Coordinates with Woodworks® Grille ceiling panel
- Up to 122lm/W
- · High performance opal cover
- Remote mountable LED driver
- Damp rated



### WoodWorks® Grille Ceiling Integration

Integrated Light Connection	PANO Integration Bracket included with PANO
\ \	mondado vinitiyato
	10000
PANO 3.25"	
	Clip by Armstrong Ceilings

### **REMOTE MOUNTING**

Quick and easy electrical connection

REMOTE MOUNTING





#### **ARMSTRONG CEILING TYPES** WARM, AESTHETIC ROOMS





WLS - WOODWORKS®
GRILLE SOLID WOOD PANELS



WT5 - WOODWORKS®
GRILLE TEGULAR-VERTICAL SLATS



WLV - WOODWORKS® GRILLE VENEERED PANELS













#### **Catalog Number Example**

PANO3-WWG-WH-PS-OP-30K-C80-UNV-010V-0675LF-ST-08FT

**A** RANGE

PANO 3.25" PANO3

**B** CEILING TYPE

WoodWorks® Grille WWG please contact your Armstrong® ceilings

rep for the Integrated Light Connection Clip for the specified ceiling type

**G** COLOR

Black ВL

**O** POWER FEED LENGTH

 $\mathsf{P}\,\mathsf{S}$ 4' standard integrated

LENS

HP opal cover ОР

G CCT

3000K 30K 3500 K 3 5 K

**G** CRI

CRI > 80	C80
CRI > 90	C90

VOLTAGE

120V / 277V UNV

DIMMING

0-10V1% 0 1 0 V

**O** OUTPUT LM/FT

675 lm/ft 100% I 0675LF

**O** DIMENSIONS IN FT

4' fixture	0 4 F T
6' fixture	06FT
8' fixture	08FT

fixture replaces full length of ceiling panel; please see table on next page and fixture length dimensions





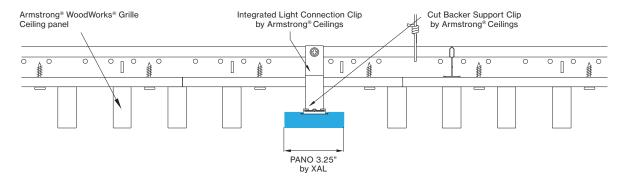
## **Technical data**

	SIZE TYPE	LED COLOR TEMPERATURE	INPUT WATTS	DELIVERED LM TOTAL	LIGHT DISTRIBUTION	DELIVERED LUMEN DIRECT	OPTICAL EFFICIENCY	LUMINAIRE EFFICACY
<b>PANO 3.25"</b> e LED	8' opal	40K	29.5 W	3600 lm	100% down	3600 lm	79%	122 lm/W
e² LED	8' opal	40K	44.7 W	5400 lm	100 % down	5400 lm	79%	121 lm/W
e <sup>2+</sup> LED	8' opal	40K	58.9 W	7000 lm	100 % down	7000 lm	79%	119 lm/W

for 27 K, 30 K or 35 K multiply Im value by 0.96

# WoodWorks® Grille Ceiling Integration

(for more ceiling options, please see CEILING OPTIONS pages)



# **Available lengths for ceiling types**

CEILING TYPE	2FT	4FT	6FT	8FT
WoodWorks® Grille Tegular 1/16	23.375"	47.375"	n/a	n/a
WoodWorks® Grille Tegular 15/16	23"	47"	n/a	n/a
WoodWorks® Grille Classic	23"	47"	71"	95"
WoodWorks® Grille Forte	*23"	47"	71"	95"
WoodWorks® Linear Solid Wood panels	*23"	*47"	*71"	95"
WoodWorks® Linear Veneered panels	*23"	*47"	*71"	95.25"

<sup>\*</sup>Woodworks ceilings are not available in this length. Wood panels need to be cut in the field to fit this length.

#### INTEGRATED LIGHT CONNECTION CLIP

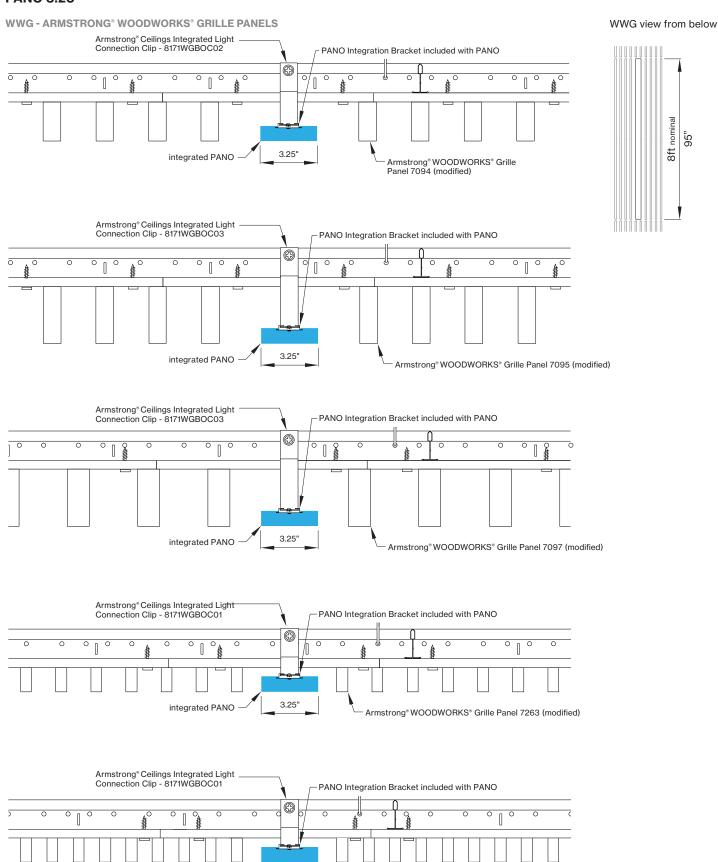
Armstrong® Ceilings Integrated Light	visit
Connection Clip	armstrongceilings.com /linearlighting

please contact your Armstrong Ceilings rep

# WoodWorks® ceiling systems

XAL PANO is only approved for Armstrong® WoodWorks Grille Tegular 9/16, WoodWorks Grille Tegular 15/16, WoodWorks Grille, WoodWorks Linear Solid Wood panels and WoodWorks Linear Veneered panels ceiling systems. Refer to armstrongceilings.com for installation instructions related to the ceiling products.

# **PANO 3.25"**

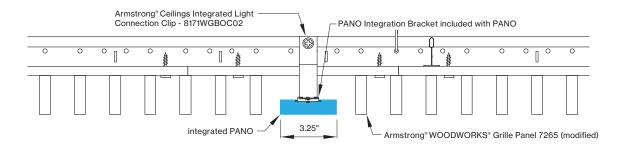


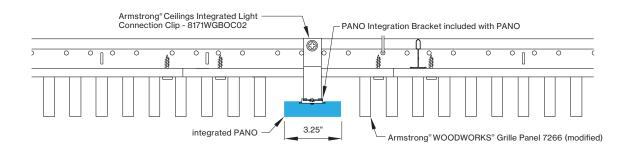
3 25"

integrated PANO

Armstrong® WOODWORKS® Grille Panel 7264 (modified)

## WWG - ARMSTRONG® WOODWORKS® GRILLE PANELS cont'd





# **PANO** mounting instructions

Get access to the PANO mounting instructions faster by scanning the QR code.

https://www.xalusa.com/resources/cut-sheets/pano

